





GST108A Conventional Fire Alarm Control Panel



Description

GST108A Conventional Fire Alarm Control Panel is designed in compliance with EN54-2 & EN54-4 standard. It's compatible with GST conventional detectors, manual call points and sounders. The panel is easy to install and operate. Control functions are enabled by a key switch. Programming functions are enabled by a key switch and an internal switch.

Features and Benefits

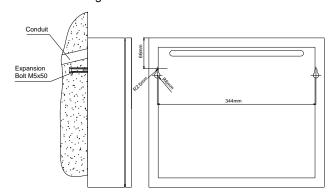
- Connecting with conventional detectors and manual call points, generating alarm in case of fire, to save human life.
- Each zone can have maximum 15 conventional detectors. Under EN54-2 standard, the total number of detectors and call points in a zone shall not exceed 32.
- Alarm output and Fault output are available for integrating into third party system.
- Integrated charger and battery management program, fully comply with latest EN54-4 standard requirement.
- Easy operation to enable/disable zones, sounder outputs and alarm output.
- Alarm Test function selectable with or without sounder notification.
- Output programmable for interlink between zones and

sounder outputs, alert or evacuate tone, with or without delay.

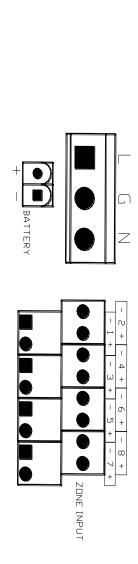
- Day/Night mode selectable.
- Different Silence/Reset/Test modes can be selected to meet local requirement.
- Three access levels settable via key control.
- Reserved repeater panel interface for fire alarm indication of multiple zones.

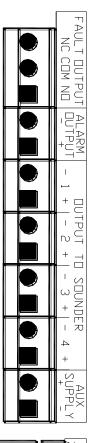
Installation Data


GST108A FACP is wall-mount/flush-mount combined. The surface mounting details is shown here.



Terminals







PW ON: Power supply positive terminal for repeater, 24VDC

COM 0V: Power supply negative terminal for repeater

COM DIS: Disablement terminal for repeater, OC type

COM DAY: Day mode terminal for repeater, OC type

COM FIRE: Fire alarm terminal for repeater, OC type

COM FLT: Fault terminal for repeater, OC type

Z1~Z8: Zone indication terminals of repeater for Zone 1 to 8, OC type

AUX SUPPLY (+, -): Auxiliary power terminal, 24VDC (18 - 26), 20mA capacity for standby, 500mA for alarm

FAULT OUTPUT (NO, COM, NC): Fault output terminal, 1A/24VDC

ALARM OUTPUT (+, -): Alarm output terminal, EOLR 4.7k Ω , 300mA/24VDC, can be set NO/NC

OUTPUT TO SOUNDER (1~4): Sounder output terminals, EOLR $4.7k\Omega$, 300mA/24VDC, can be set NO/NC

 ${\sf DAY\ MODE:\ Day/night\ mode\ conversion\ terminals,\ NO}$

EVAC INPUT: For remote operation of EAVC, NO

SILENCE INPUT: For remote operation of silence, NO

RESET INPUT: For remote operation of reset, NO

BATTERY (+, -): Battery terminals

L, G, N: Mains input terminals

ZONE INPUT (1~8): Zone 1 to 8 terminals for detectors

Cable Requirement

* All cables should be fire rated and follow local codes.

Zone: Minimum 1.0mm², ideally 1.5mm², Maximum

1000 meters

Sounder Output: Minimum 1.0mm², ideally 1.5mm²,

Maximum 1000 meters

Alarm Output: Minimum 1.0mm², ideally 1.5mm², Maximum

1000 meters

Fault Output: Minimum 1.0mm², ideally 1.5mm², Maximum

1000 meters

Remote Connections: Minimum 0.5mm²

Repeater Connections: Maximum 0.5mm²

Certificates and Compliance

Standards: CE / CPD / EN54-2 / EN54-4

Certifications: LPCB

BS5839-1 Compliant

WEEE & RoHS Compliant

Technical Specification

Primary Supply	220/230VAC ± 15% , 50/60Hz
AC Current	0.35A
Standby Power	7AH/24VDC
Max. Battery Resistance	0.7 Ω
Zone Quantity	8
Device Capacity	15 detectors per zone (with AEOL)
	40 detectors per zone (with EOLR)
End of Line for	AEOL (active end of line) or EOLR
zone	(0.5Watt/4.7kΩ)
End of Line for	EOLR (0.5Watt/4.7kΩ)
others	Sounder output, Alarm output
Protection	IP30
Standard	EN61000-6-3
	EN61000-3-2
	EN61000-3-3
	EN50130-4
	EN54 part 2 and part 4
Approval	LPCB
Operating	0 ℃ ~ +40 ℃
Environment	≤95%, non condensing
Dimensions	380mm(W)x320mm(H)x103mm(D)
	· · · · · · · · · · · · · · · · · · ·

Order Information

Part No.	GST108A
Device Name	Conventional Fire Alarm Control Panel
Order Code	2004368

Compatible Devices

GST-RP16 Repeater Panel
DC-910xE Series Conventional Detectors
C-910x Series Conventional Detectors
DC-9204E Conventional Manual Call Point
C-940x Series Conventional Sounders and Strobes

Accessories



Part No.: RB108A
Device name: Relay Board
Order Code: 3711741



Part No.: P-9907

Device name: Active End of Line

Order Code: 2712406



Part No.: DP-9907

Device name: Active End of Line

Order Code: 2713044